
CLICK ANYWHERE in THIS PAGE to RETURN to FIBERBOARD SHEATHING INFORMATION at InspectApedia.com



NU-WOOD INTERIORS

for every WALL
and CEILING




NEW mode in wall and ceiling finish has taken its place in building and remodeling—giving more for the money—and offering advantages that ordinary materials with their higher costs could never provide. A full line of distinctive, colorful interior finish units stand ready to serve every requirement of permanent decoration, every style of design and furnishing.

Made of clean wood fiber, this new wall and ceiling treatment consists of specially designed and accurately fitting tile, plank and wainscot units, in large, easy-to-handle sheets. A high degree of insulation value is built into these Nu-Wood products. They make rooms easier to heat and more comfortable to live in. They absorb and deaden noises, assuring restful quiet. Nu-Wood Interior Finish is its own decoration—lending charm and character with a color and texture that out-shadows even the most expensive paints and papers.

Permanent, easy to clean, and in colors which blend harmoniously with other tones and shades, Nu-Wood's colors and texture grow more delightful year after year—giving increasing satisfaction and comfort without the cost and nuisance of frequent maintenance.


Nu-Wood's several shapes make a wide selection of patterns available. All manner of styles can be "matched"—true Colonial, English, and modern interiors are easy to develop.

This book illustrates some actual Nu-Wood interiors. Here are real rooms in homes, churches, schools, theatres, stores, restaurants, and other places. Nu-Wood Interior Finish takes the place of lath, plaster and decoration in new construction—in remodeling it is applied quickly over old plaster. In either case, its cost is sure to be modest. Your architect, contractor and builder know Nu-Wood. Your neighborhood dealer will supply it. See this remarkable product when you build or remodel.




## Tile

Reproduction of Nu-Wood Bevel-Lap Tile is diamond pattern.



# Plank


Note texture and variegation of color. Reproduction of Nu-Wood Bevel-Lap Plank (beaded) in random width.



# Wainscot

Reproduction of Nu-Wood Wainscot hard surface material for lower wall. Note matching chair rail.

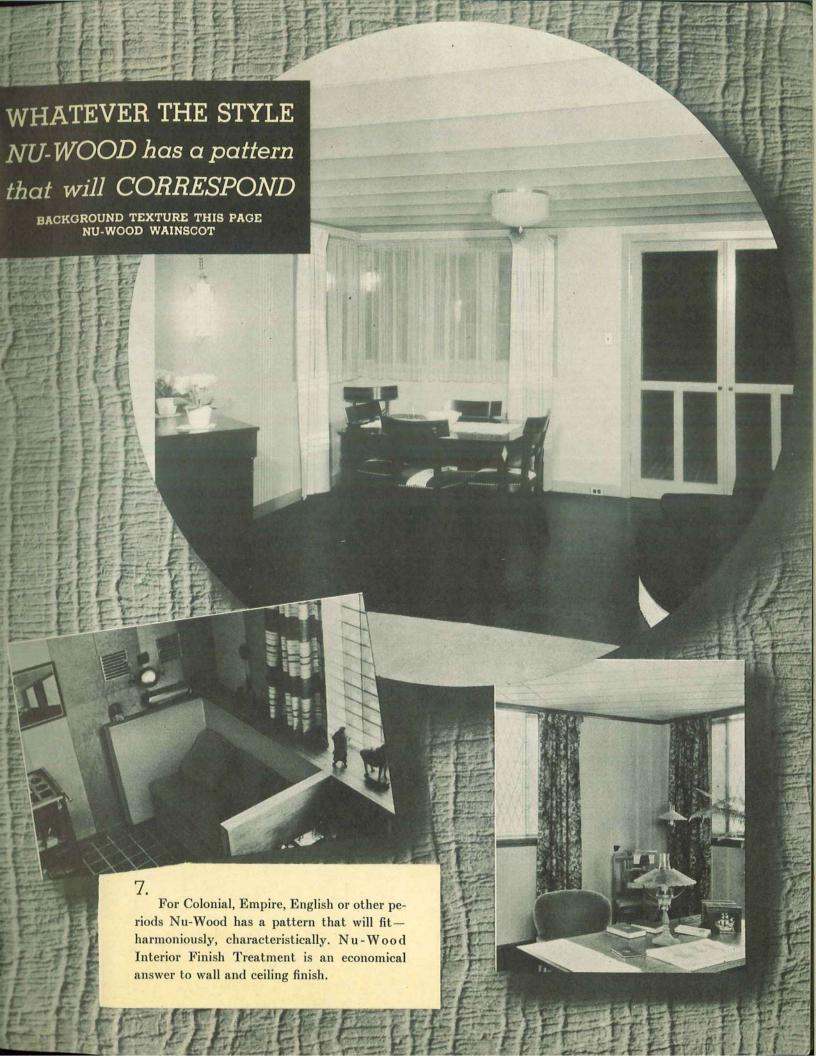
These are the colors of Nu-Wood Interior Finish reproduced as closely as fine printing will allow. Color may be variegated or standardized in shades from Old Ivory to deep Wood-Brown.

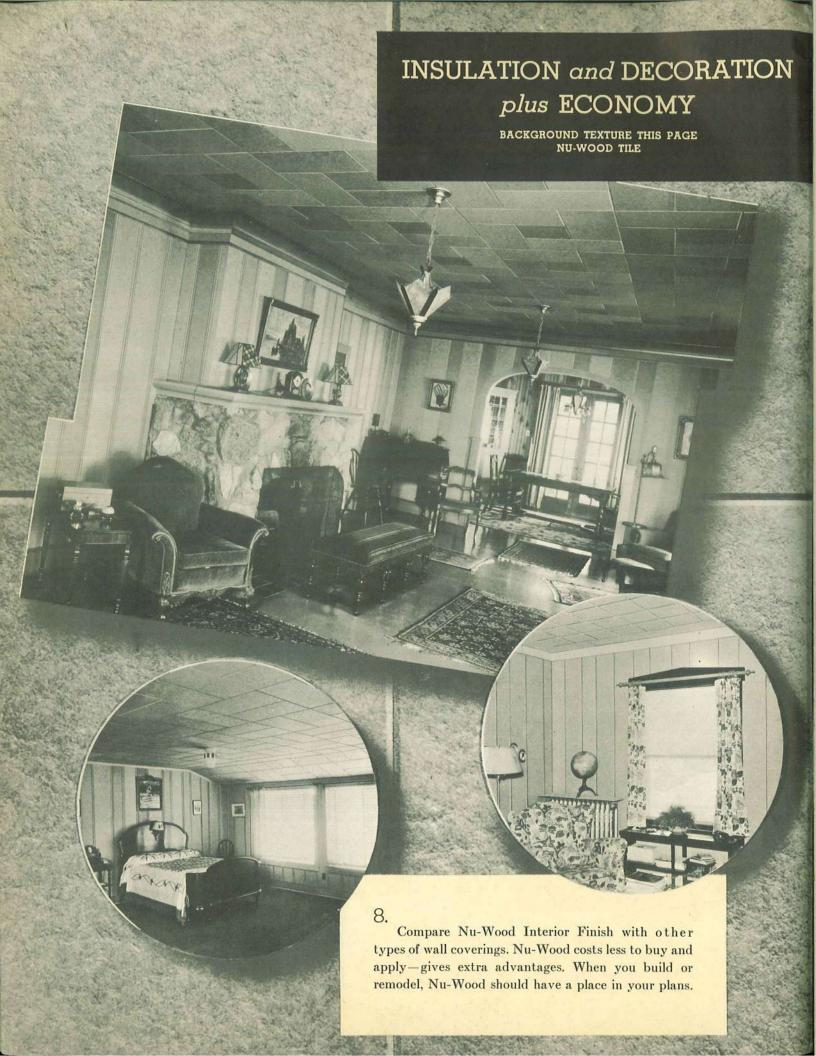


Nu-Wood Tile is usually confined to ceiling use. Recently, however, a growing tendency uses its Diagonal-Square or Herringbone patterns on side walls — particularly when styling of the Empire Period is to be carried out.

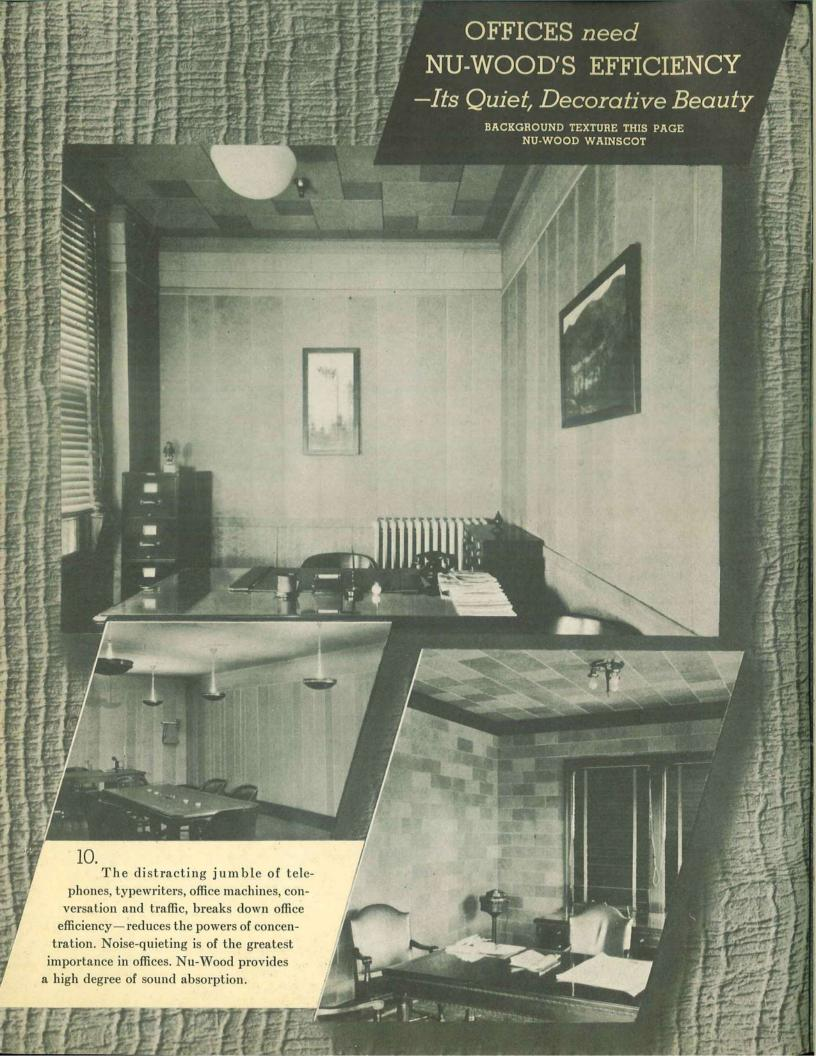










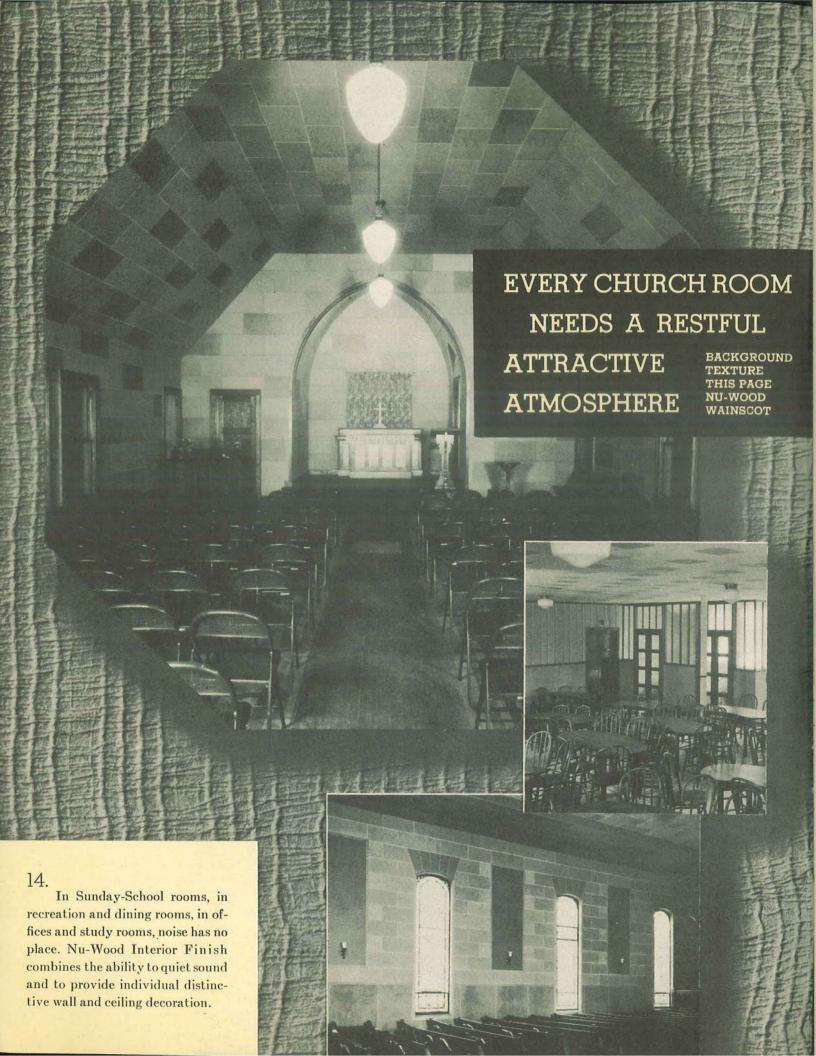


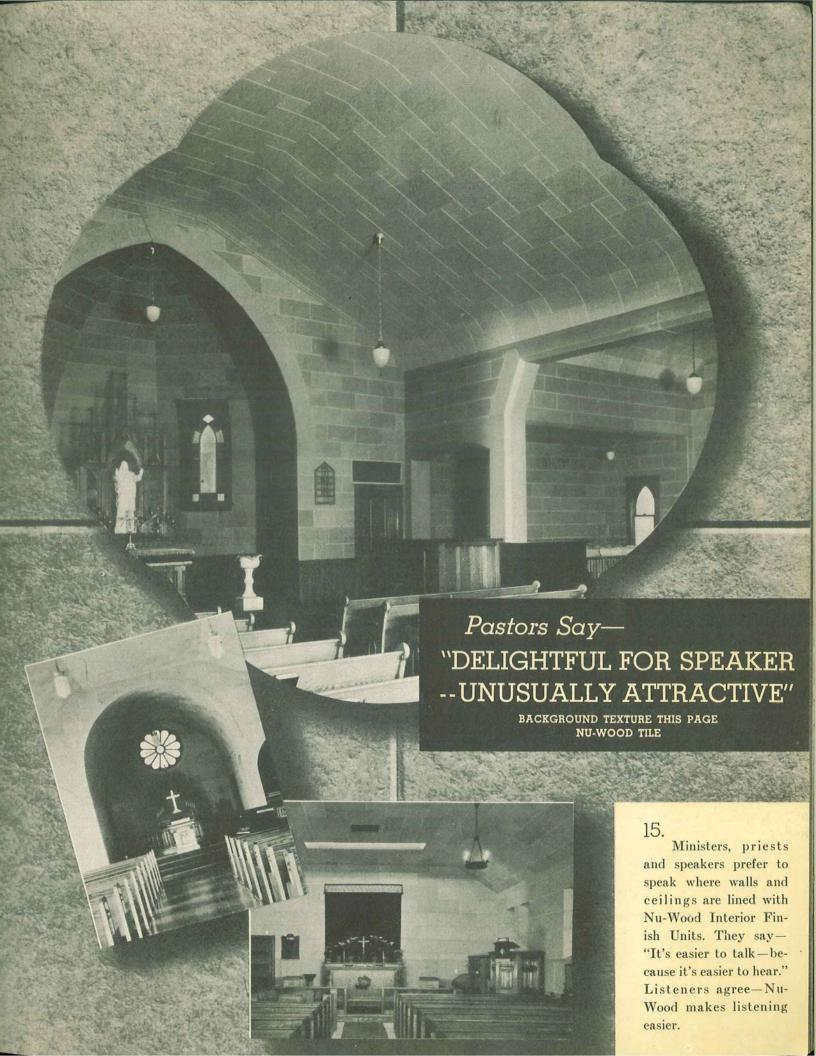


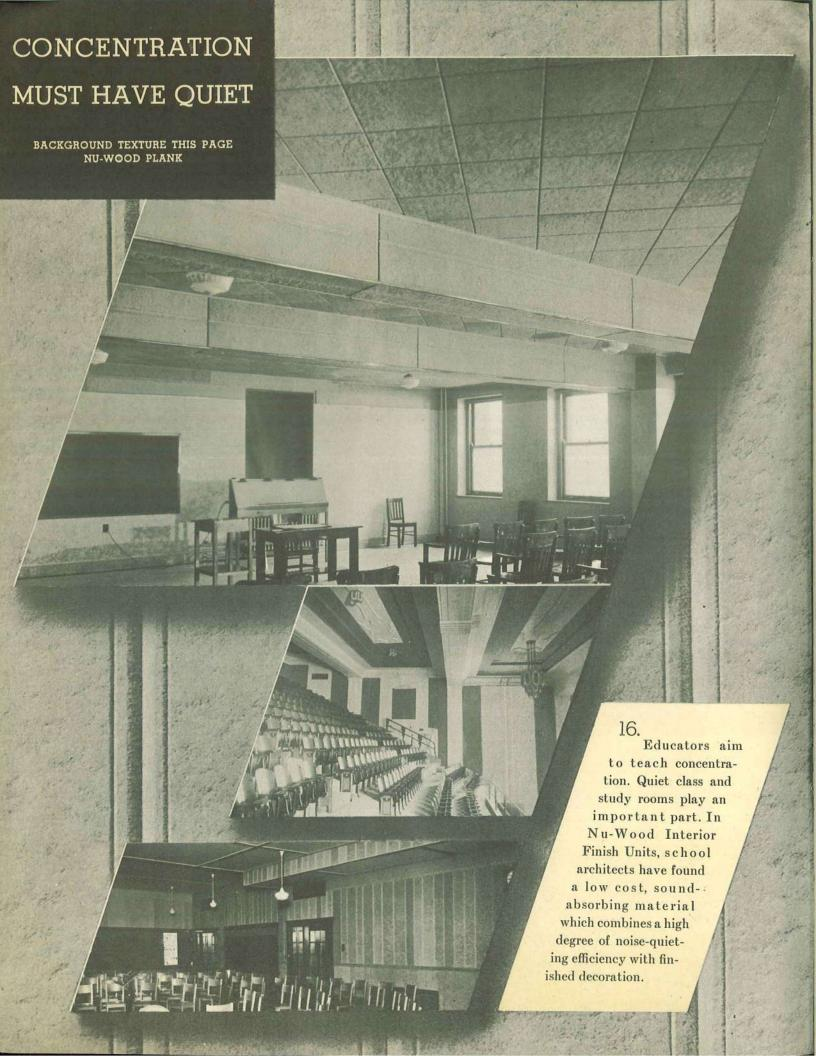















## A QUIET PLACE TO EAT!

BACKGROUND TEXTURE THIS PAGE NU-WOOD TILE



#### 18.

Eating places of every kind need a restful atmosphere. Nu-Wood Interior Finish radiates the charm of hospitality; assures "a quiet place to eat"; stops the disturbance of clattering dishes, conversation, traffic.


























27. Inexpensive, easy to cut, carve, Nu-Wood is popular for windows and store displays, for temporary as well as permanent decorative partitions-for cutout figures and letters.

## ACCESSORIES for NU-WOOD INTERIORS

# Moldings and Friezes

Made of Nu-Wood to finish off a job — add that extra touch of attractiveness.

### Ornaments, Corners and LightOutlets


Carefully selected for design a variety of shapes offer possibilities of finish heretofore available only in expensive ornamental plaster.


# Carving Tool— Examples


Artists frequently prefer to do their own decorating of borders, corners and centers. Often too, their skill will let them obtain interesting results with a carving tool. This is the work of the "Bevil-Devil."


### Metal Moldings


For true modern interiors, no more practical treatment presents itself than the use of metal moldings with Nu-Wood.



















# SPECIFICATION and APPLICATION Information

Your Nu-Wood dealer knows Nu-Wood Interior Finish Treatment and its application requirements. Ask him about Nu-Wood for the room you have in mind.

28.



Tile

Nu-Wood Tile, Plank and Wainscot in a living room. Color border—Nu-Wood Tile.



WOOD CONVERSION COMPANY
SAINT PAUL - MINNESOTA

Makers of BALSAM WOOL NU-WOOD